





















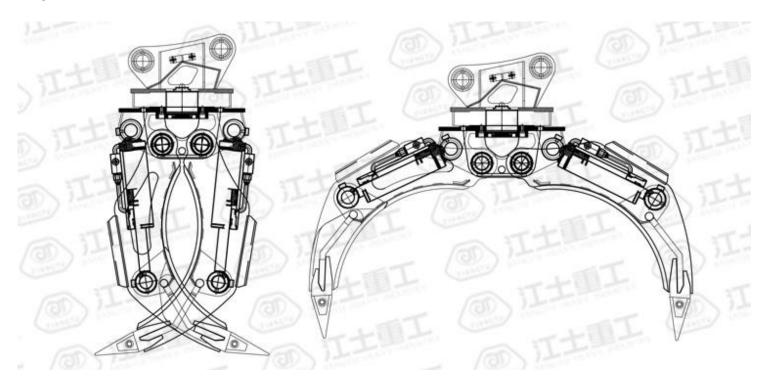
# Specification for Wood/Log Grapple



Since 2012



## Specification




Wood / Log Grapple								
Category	Unit	JT-mini	JT-02	JT-04	JT-06	JT-08	JT-10	JT-17
Max jaw opening	mm	1100	1300	1400	1800	2300	2500	2500
Oil pressure	kg/cm <sup>2</sup>	100-120	110-140	120-160	150-170	160-180	160-180	180-200
Necessary flow	lpm	20-30	30-55	50-100	90-110	100-140	130-170	200-250
Max cylinder force	ton	4.0*2	4.0*2	4.5*2	8.0*2	9.7*2	12*2	12*2
Excavator weight	ton	3	4-6	7-11	12-16	17-23	24-30	31-40
Weight	kg	249	320	390	740	1380	1700	1900



#### **Main Features**

- Using NM500 steel and all pins are heart treated making our grapple with a very long service life and high carrying capacity.
- Two types could be chosen, rotating type(360° rotation function available) and non-rotating type,OEM is available.










#### Application

Steel scraps, wastes handling, loading and unloading.

























### Packing & Shipping









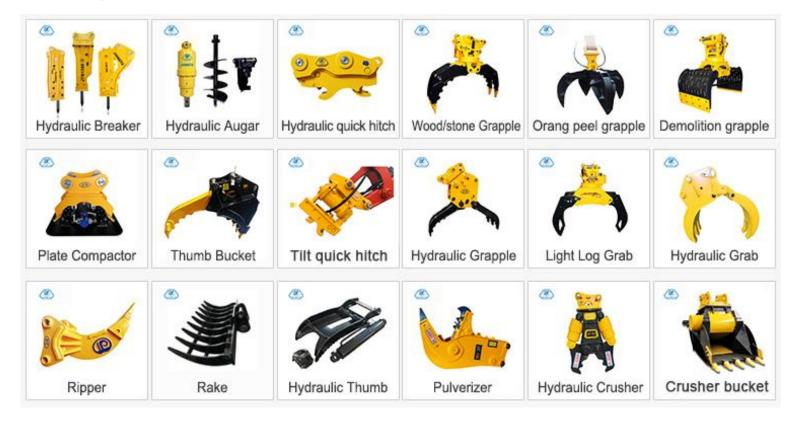
## Manufacturing Equipments

- •We have 10 years experience in manufacturing excavator attachments.
- ♦ With 6 professional engineers and 40 skilled workers, we aim to be your one stop solution provider.





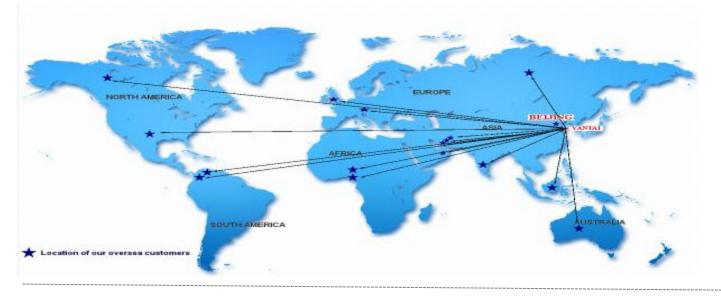
#### **Our Key Product**



#### **Our Service**

- Warranty Period: 12 Months
- **Spare parts:** Enough spare parts for warranty are stocked.
- After-sales system and procedures were established to collect and analyze customer's feedback

to take corrective actions.



Since 2012



# Thank You! We look forward to your cooperation!

